SHDXL | XLERATOR™

HAND DRYER





XLERATOR

THE STANDARD IN HIGH VELOCITY

The first high velocity hand dryer on the market, the Xlerator sets the standard for quality and performance in its category. The Xlerator dries hands in seconds, making it the ultimate choice in washrooms with high traffic, such as stadiums, arenas and public places. Its reinforced, die-cast zinc alloy shell make it virtually unbreakable. The first choice for LEED® buildings, the Xlerator is the ideal high velocity hand dryer!

- DRIES HANDS IN ONLY 8 SECONDS†!
- LED WARNING LIGHT IN CASE OF PROBLEMS
- PERFECT FOR LEED® BUILDINGS
- CHOICE OF 5 COLORS AND CUSTOMIZATION WITH YOUR LOGO

COLORS

- standard: white, white polymer BMC
- luxurious finish: chrome, graphite or brushed stainless steel (surcharge)

FINISH

• epoxy-polyester powdercoat

MANUFACTURING

- rib reinforced shell, solidly constructed of die-cast zinc alloy
- lightweight, unbreakable and rustproof
- secured to its supporting wall bracket with two chrome-plated, tamperproof bolts

SOUND LEVEL

• 71 dBA (81 dBA with hands)

ELEMENT

 nichrome element producing instant heat

CONTROL

- infrared optical sensor located next to the air outlet activates hand dryer
- 35-second lockout feature is activated if hands are not removed before this time

INSTALLATION

wall mounted

WARRANTY

- five years, *three years on electronic components
- † Dry time and energy use testing performed by SGS International on standard XLERATOR Hand Dryer with 0.8 in. nozzle to 0.25 g or less of residual moisture, pursuant to the UL Environment Global Product Category Rules (PCR) for Hand Dryers.

		TECHNIC	CAL SPEC	CIFICATIONS		
PRODUCT	POWER (WATTS)		VOLTAGE	AMPERAGE	WEIGHT	
CODE	ELEMENT	MOTOR	TOTAL	VOLTS	AMPERES	LB
SHDXLAS1	1000	500	1500	120	12.5	16
SHDXLAS2	1000	500	1500	208-240-277	6.5	16

 $Add\ W\ for\ white, BW\ for\ white\ polymer\ BMC, CH\ for\ chrome, SS\ for\ brushed\ stainless\ steel\ or\ GR\ for\ graphite.$





	ENERGY SAVINGS	AIR SPEED OR AIR FLOW	HEATING POWER	NOISE LEVEL	DRYING TIME
		ADJUSTABLE	<u></u>	•••**	88000
ADJUSTABLE PARAMETERS: HEAT, MOTOR AND RANGE			<u> </u>		
Ideal for: schools, arenas, stadiums and busy public places			<u>{</u>		

^{*}At maximum capacity

RECOMMENDED INSTALLATION HEIGHTS Distance between floor and bottom of hand dryer MEN WOMEN TEENAGERS CHILDREN HANDICAPPED 45 in. 43 in. 41 in. 35 in. 37 in.

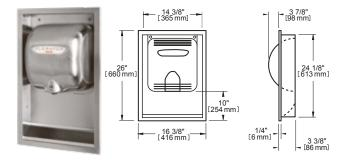




ACCESSORIES				
PRODUCT	DESCRIPTION			
SHDXL-40525	HEPA filter kit			
SHDXL-40520	HEPA replacement filter			
SHDXL-94	Replacement pre-filter with stainless steel mesh screen			
SHDXL-40502	Stainless steel recess kit			
SHDXL-89W	Wall guard - white (15 3/4 in. x 31 3/4 in. x 1/16 in.) - set of two			
SHDXL-89B	Wall guard - black (15 3/4 in. x 31 3/4 in. x 1/16 in.) - set of two			
SHDXL-89S	Wall guard - stainless steel (15 3/4 in. x 31 3/4 in. x 1/16 in.) - set of two			

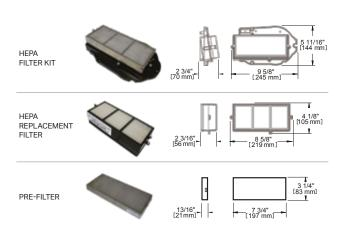
RECESS KIT

The recess kit is comprised of a stainless steel, satin finish wall box and mounting plate. When installed with the recess kit, the XLERATOR takes up less than 4 in. of wall depth, meeting ADA Protrusion Requirements (Americans with Disabilities Act).



HEPA FILTRATION SYSTEM

STELPRO offers the only certified HEPA filtration system proven to remove 99.97% of bacteria and particles from the air.

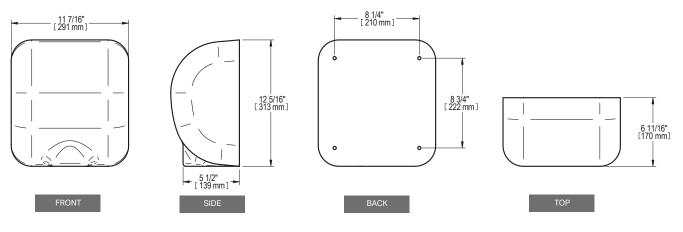


WALL GUARD

The wall guard protects the wall under the hand dryer from drops of water due to wet hands being blown dry, keeping bacteria from forming on the wall.



TECHNICAL DRAWINGS





Stelpro reserves the right to modify descriptions, manufacturing specifications or prices without prior notice. Returns are not accepted for orders of products with optional colors. For all the latest models and prices, please refer to our website at www.stelpro.com.